# **SALOME 7.2.0**

## Major release announcement

**May 2013** 

## **❖** GENERAL INFORMATION

CEA/DEN, EDF R&D and OPEN CASCADE are pleased to announce SALOME version 7.2.0. It is a major release that contains the results of planned major and minor improvements and bug fixes against SALOME version 6.6.0 released in December 2012.

## Table of Contents

♦ GENERAL INFORMATION	1
♦ NEW FEATURES AND IMPROVEMENTS	3
Prerequisites changes	3
License restrictions	
MAJOR CHANGES	
Removal of med v2.1 support	5
Removal of MEDMEM API	5
Porting to VTK 6 / ParaView 3.98	5
Removal of Post-Pro (VISU) module	5
MAIN IMPROVEMENTS	
Redesigned Salome Notebook	
Thickness Reduction on PipeTShape	
BiQuadratic and TriQuadratic elements	
Easy-to-use 3D Extrusion	
Minimum Distance	
Tangency constraints at the ends of interpolation curve	
Projection of Rectangular 2D mesh on Conical/Cylindrical/Spherical surface	
Improvements in Materials	
Automatic Bounding Box	
Memory Leaks in Mesh module	
Automatic publishing of GEOM objects	
Auto-completion in embedded Python console	
OTHER IMPROVEMENTS	
BUG CORRECTIONS	
GUI MODULE	
GEOM MODULE	
SMESH MODULE	
MED MODULE	
PARAVIS MODULE	
YACS MODULE	
BLSURFPLUGIN MODULE	
NETGENPLUGIN MODULE	
DOCUMENTATION	
INSTALLATION PROCEDURE	
OCCT 6.5.5 BUG CORRECTIONS	24
BUG FIXES INCLUDED TO OCCT VERSION 6.5.5	
CONTENTS OF PATCH FOR OCCT VERSION 6.5.5	25
♦ SUPPORTED LINUX DISTRIBUTIONS AND PRE-REQUISITES	27
♦ HOW TO INSTALL AND BUILD SALOME	30
◆ SALOME SYSTEM REQUIREMENTS	
HOW TO GET THE VERSION AND PRE-REQUISITES	
KNOWN PROBLEMS AND LIMITATIONS	31

## ❖ New features and improvements

#### **PREREQUISITES CHANGES**

**Important:** SALOME 7.2.0 provides results of porting to the latest versions of pre-requisite products. Most important changes are related to the migration on ParaView 3.98 / VTK 6.0. The table below provides the full list of pre-requisite products used with SALOME 7.2.0. The table shows the differences of 3<sup>rd</sup>-party product versions used for SALOME 7.2.0 and 6.6.0; the changes are highlighted in bold.

Product	SALOME 6.6.0	SALOME 7.2.0
Boost	1.49.0	1.52.0
Cgns	3.1.3-4	3.1.3-4
CMake	2.8.7	2.8.10.2
Docutils	0.8.1	0.10
Doxygen	1.8.0	1.8.3.1
Expat	2.0.1	2.0.1
Freeimage	3.14.1	3.15.4
freetype	2.4.10	2.4.11
Ftgl	2.1.3-rc5	2.1.3-rc5
gl2ps	1.3.5	1.3.8
Graphviz	2.28.0	2.30.0
HDF5	1.8.8	1.8.10
Homard	10.5	10.6
Intel® Threading Building Blocks	3.0	3.0
Jinja2	2.6	2.6
LAPACK	3.3.0	3.4.2
libBatch	1.6.0	2.0.0
Libxml2	2.7.8	<b>2.9.0</b> <sup>1</sup>
Med	3.0.6	3.0.6
METIS	4.0	4.0
NETGEN	4.9.13	4.9.13 <sup>2</sup>
NumPy	1.5.1	1.6.2
omniORB	4.1.6	4.1.6
omniORBpy	3.6	3.6
omniNotify	2.1	2.1
Open CASCADE Technology	6.5.4	<b>6.5.5</b> <sup>3</sup>
ParaView	3.14	3.98.1 <sup>4</sup>

<sup>1</sup> Patched for SALOME (bug for 64bit platforms)

<sup>2</sup> Patched for SALOME

<sup>3</sup> Patched for SALOME

<sup>4</sup> Patched for SALOME (numerous patches of build procedure)

Product	SALOME 6.6.0	SALOME 7.2.0
Pygments	1.5	1.5
PyQt	4.9.1	4.9.6
Python	2.6.6	2.7.3
QScintilla	2.6.1	2.7
Qt	4.6.3	4.8.4
Qwt	5.2.1	5.2.1
Scotch	5.1.11	5.1.11
Setuptools	0.6c11	0.6c11
SIP	4.13.2	4.14.2
Sphinx	1.1.3	1.1.3
SWIG	1.3.40	2.0.8
Tcl	8.5.8	8.6.0
Tk	8.5.8	8.6.0
TcIX	8.4.0	8.4.1
VTK⁵	5.9.0	6.0
Xdata	0.9.6	0.9.9
Distene Blsurf <sup>6</sup>	MeshGems suite v1.0.1	MeshGems suite v1.0.1
Distene TetMesh-GHS3D'	MeshGems suite v1.0.1	MeshGems suite v1.0.1
Distene Hexotic <sup>8</sup>	1.0	1.0

For additional information about pre-requisite products and SALOME modules dependencies refer to the paragraph "Supported Linux distributions and pre-requisites" below.

#### License restrictions

- Hereby we explicitly declare that PyQt and QScintilla (by Riverbank Computing Ltd) used by SALOME are distributed under the terms of GPL license, for more details please refer to:
  - o <a href="http://www.riverbankcomputing.com/software/pyqt/license">http://www.riverbankcomputing.com/software/pyqt/license</a>
  - o http://www.riverbankcomputing.com/software/qscintilla/license

If you plan using SALOME for commercial usage please consider obtaining a commercial license for PyQt and/or QScintilla.

<sup>5</sup> Version, included in ParaView distribution

<sup>6</sup> Commercial product, requires license for using in runtime

<sup>7</sup> Commercial product, requires license for using in runtime

<sup>8</sup> Commercial product, requires license for using in runtime

#### **MAJOR CHANGES**

Major changes introduces by SALOME version 7.2.0 are briefly described in this chapter.

Removal of med v2.1 support

MED files of version 2.1 and older are no more supported by SALOME. These files cannot be imported to SALOME. If necessary, old MED files can be converted to the newer version of format by means of medimport utility supplied with med 3.0 library.

Removal of MEDMEM API

MEDMEM and all corresponding API has been removed from SALOME MED module (including CORBA interfaces). Obsolete MEDMEM API has been replaced by MEDCoupling/MEDLoader.

Porting to VTK 6 / ParaView 3.98

SALOME GUI, including ParaVis module, has been migrated to the latest versions of ParaView and VTK.

Removal of Post-Pro (VISU) module

SALOME Post-Pro module is deprecated; it is not included into SALOME version 7.2.0. In SALOME series 7x obsolete Post-Pro is replaced by ParaVis post-processing module.

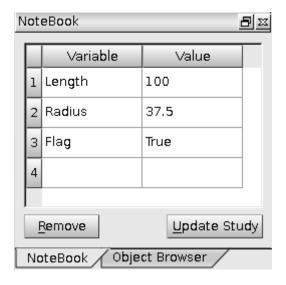
#### **M**AIN IMPROVEMENTS

#### **Redesigned Salome Notebook**

Salome notebook has become a dockable window; by default it shares left dock area of the main window with Object Browser. Notebook window can be closed/opened from the main menu via View > Windows > Notebook.

Here it is possible to add new variables, remove and rename existing variables and change their values.

If you have modified some variables, which are already used in the current study, you should click **Update Study** button to apply your changes to the study.




#### Thickness Reduction on PipeTShape

It has become possible to create thickness reductions at the open ends of a *PipeTShape* in the tab **Thickness reduction** of the dialog box.

For each end it is possible to define:

- The Radius of the reduced pipe.
- The Width of the reduced pipe.
- The *length of transition* between the pipe and the reduced pipe.
- The length of the reduced pipe.

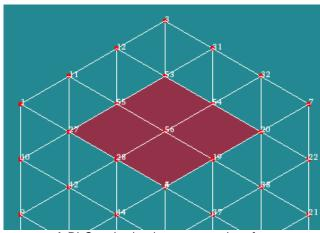
The corresponding parameters have also been added in TUI MakePipeTShape\* functions.



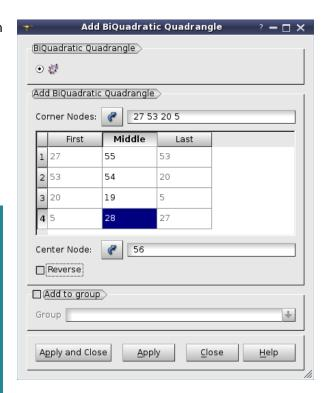
#### **BiQuadratic and TriQuadratic elements**

Two new quadratic element types have been introduced in Mesh modules:

- QUAD9 (a bi-quadratic element), which is a quadrilateral quadratic element having an additional node at the element center, and
- HEXA27 (a tri-quadratic element), which is a quadratic hexahedral element having 7 additional nodes: one at the element center and one at the center of each of six faces.




A Bi-Quadratic element on a box face



The dialogs for definition of QUAD9 and HEXA27 elements have additional fields **Center node** and **Mid-face Nodes** (for HEXA27 elements only).

#### **Easy-to-use 3D Extrusion**



The use of 3D Extrusion algorithm has been facilitated. To obtain the shape shown in the picture at the left it is enough to do the following:

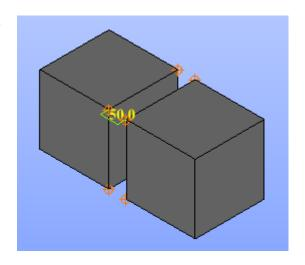
- Define 3D Extrusion algorithm for the main shape (box)
- Define 1D algorithm and hypothesis to divide vertical edges of the main shape
- Create a sub-mesh on the base face of the main shape (in our case it is Automatic triangulation)

Meshing of side faces is now done automatically.

#### **Minimum Distance**

It is now possible to find and publish in the study all possible solutions for Minimum distance.

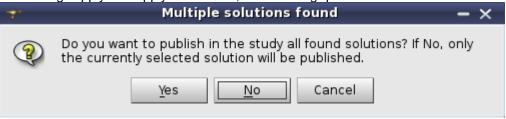




In the image the selected solution between two boxes is marked in green and the distance is indicated in yellow.

The field **Solution** allows selecting the required one from the list of possible solutions.

On clicking "Apply" or "Apply and Close", the following question is shown:



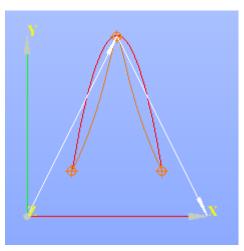
It is possible to publish only one solution (selected in the combo box) or all solutions.

In TUI geompy.ClosestPoints function returns the number of found solutions and the coordinates of all points, where the minimal distance is reached: [nbSolutions, (x11, y11, z11, x21, y21, z21)].

Tangency constraints at the ends of interpolation curve

Tangency constraints at the ends of curve have been implemented for curve construction by Interpolation.


In the image, the red curve is constructed only by points and the orange curve is constructed with the impact of First and Last vectors (in white).




Projection of Rectangular 2D mesh on Conical/Cylindrical/Spherical surface

It has become possible to use mesh on a rectangular face for meshing conical, cylindrical and spherical faces using **Projection 2D** algorithm.

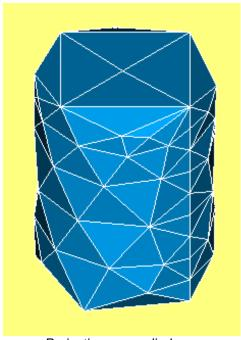
See the examples:



The source rectangular face.



Projection on a cone




Projection on a cylinder

#### Improvements in Materials

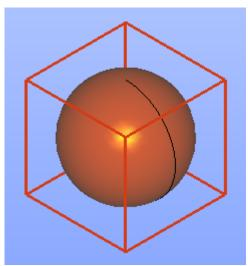
The same material now looks differently for front and back faces (see the example of a cylinder face), as the property of the material for front and back faces can be specified separately.

#### Additionally:

- Materials Library is now available from the Tools menu for editing the existing and defining new materials.
- The predefined material can be assigned to a chosen object from the context menu.



#### **Automatic Bounding Box**



It has become possible to create the bounding box of any object via **Measures Dimensions Bounding Box** in Geometry module.

#### Memory Leaks in Mesh module

The memory leaks related to SMESH data structure and to the use of CORBA have been eliminated from Mesh module.

If the user deletes all meshes and closes a study, the memory occupied by SALOME is not returned to the system because of memory fragmentation. Though the allocated memory is not used, it cannot be returned to the system because pages of memory, even almost fully not used, contain not freed blocks.

The effect of the modifications made can be seen when a mesh is repeatedly computed and cleared (without being shown). In this case, the occupied memory is stable and does not increase constantly. Showing The mesh results in constant growth of occupied memory because of high fragmentation, while the memory checking tool (e.g. Valgrind) shows no leaks.

The following code demonstrates the memory fragmentation effect. A program built from this code does not return memory to the system until termination and constantly occupies about 145 Mb.

```
#include <iostream>
int main (int argc, char ** argv)
  int i:
  const int nb = 100000;
  while (true)
    std::cout << "ALLOC" << std::endl;</pre>
     char * pointers[nb];
     for(i = 0; i < nb; i++)
       pointers[i] = new char[1024];
     sleep(7);
     // free all but the last chunk
    for(i = 0; i < nb-1; i++)
  delete [] pointers[i];
std::cout << "FREE" << std::endl;</pre>
    sleep(7);
    delete [] pointers[nb-1];
  }
  return 0;
```

#### **Automatic publishing of GEOM objects**

The possibility to automatically publish geometry objects created using TUI (Python API) functions in the study has been introduced in GEOM module.

By default, all GEOM Python API functions do not publish resulting geometrical objects. This can be done in the Python script means of addToStudy() or addToStudyInFather() functions. However, it is possible to publish result data in the study automatically. For this, almost each GEOM Python API function has n additional theName parameter (which is None by default). As soon as non-empty string value is passed to this parameter, the result object is published in the study automatically.

For example, consider the following Python script:

```
import salome
from salome.geom import geomBuilder
geompy = geomBuilder.New(salome.myStudy)
box = geompy.MakeBoxDXDYDZ(100, 100, 100) # box is not published in the study
geompy.addToStudy(box, "box") # explicit publishing
```

Last two lines can be replaced by one-line instruction:

```
box = geompy.MakeBoxDXDYDZ(100, 100, 100, theName="box")
... or simply
box = geompy.MakeBoxDXDYDZ(100, 100, 100, "box")
```

Automatic publication of all results can be also enabled/disabled by means of the function addToStudyAuto(maxNbSubShapes=-1). The automatic publishing is managed by the numeric parameter passed to this function:

- if maxNbSubShapes = 0, automatic publishing is disabled.
- if maxNbSubShapes = -1 (default), automatic publishing is enabled and maximum number of sub-shapes allowed for publishing is unlimited; any negative value passed as parameter has the same effect.
- if maxNbSubShapes is any positive value, automatic publishing is enabled and maximum number of subshapes allowed for publishing is set to specified value.

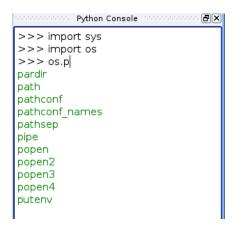
When automatic publishing is enabled, it is not obligatory to pass theName parameter to the functions creating objects; instead default names will be used. However, the behavior can be always changed by passing value to the theName parameter; in such a case it will be used instead default one.

For more details, please refer to the documentation of SALOME Geometry module.

**Auto-completion in embedded Python console** 

Any embedded Python console now provides an auto-completion feature, similar to what is found in the standard Python interpreter.

Pressing <TAB> in the console will complete the name of the method or the keyword being typed; in case of ambiguity, the choices are shown to the user (see picture at the right).



#### **OTHER IMPROVEMENTS**

- A warning message is now shown in Mesh module when a .med file with descending connectivity is read.
- Logarithmic scaling has been introduced in the scalar bar for Mesh quality controls.
- o It has become possible to set display mode and color before showing the shape in TUI scripts and thus to directly display a shape in a specific mode or in a specific color.
- The Python examples for GEOM and SMESH Python interface documentation are now generated from real scripts. These scripts are included to the documentation in verbatim form plus the user can save the script to the file directly from the documentation page by pressing "Download this script" link.
- MEDPARTITIONER tool has been improved.
- Display of subshapes and IDs while editing a group has been improved in Geometry module. The
  possibility to define a specific color for subshapes via preferences has been added.
- Extrusion of a mesh now creates a group of elements not only on the sides of the extrusion (parallel to the direction of extrusion), but also on the face opposite to the base of extrusion.
- o It has become possible to move the whole graph into ForEachLoop or OptimizerLoop node using the new submenu "Put Graph Content in Node" in the "Proc menu" context menu.
- o The ergonomics of multi-translation and multi-rotation dialogs has been enhanced.
- o The results of "Check free boundaries" measurement can be published in the object browser by clicking "Apply" button.
- o "Element Info" tab of "Mesh Information" dialog box now provides information about groups, to which the node or element belongs.
- Developer documentation of MED module has been significantly improved for MEDCoupling and MEDLoader packages.

## **BUG CORRECTIONS**

### **GUI** MODULE

21686	Summary: EDF 2303 GUI: Move the notebook window below the OB
	Salome notebook has become a dockable window shared with the Object Browser. It can be closed/opened from the main menu via "View > Windows > Notebook".
22006	Summary: [CEA 727] Restore GUI state makes SALOME crash
	A crash at the attempt to restore GUI state caused by improper selection management has been fixed.
22092	Summary: [CEA 761] 'segmentation violation' when closing salome
	Fixed SIGSEGV caused by implementation of issue 0021686.
22105	Summary: EDF 2561 GUI: Performance regression in the expand all operation
	Fixed bug in Object browser that leaded to bad performance of "expand all" operation.

#### **GEOM MODULE**

21390	Summary: EDF 1627 GEOM: Automatic addToStudy  The possibility to automatically publish geometry objects created using TUI (Python API) functions in the study has been introduced in GEOM module.
21391	Summary: EDF 1630 GEOM: Specific color when editing a group  The shapes already present in the edited group are now displayed in a specific color to make difference with the shapes that can be, but are not yet added in the group.  Their IDs are also displayed in a specific color in the dialog box, which allows quickly making the difference between the IDs of newly added elements and others.
21394	Summary: EDF 1637 GEOM: Function MinDistance with creation of vertices  "Minimum Distance" operation between two geometrical objects now returns all possible solutions.  In TUI new function geompy.ClosestPoints(Shape1, Shape2) allows finding all closest points between two shapes in contrast to the existing geompy.MinDistance function, which returns only one solution in any case.
21395	Summary: EDF 1702 GEOM: Display of GEOM object in 3D viewer while editing a group  When a group on shape is edited, the main shape appears in the 3D viewer in the same mode as it is displayed in the viewer. If the main shape is not displayed in the viewer, then the default mode defined in the preferences is used.

21716	Summary: EDF 1679 : Create the bounding box in the GUI
	It has become possible to create the bounding box of an object via "Measures" > "Dimensions" > "Bounding Box".
	New python method MakeBoundingBox(aShape) returns a GEOM_Object with box shape.
	Summary: EDF 1718: Add thickness reduction to the Pipe T-Shape
	The PipeTShape functionality of SALOME Geometry module has been extended with additional parameters for adding a thickness reduction at the three extremities (left, right and incident). Each thickness reduction consists of the transition and the thin part. The latter can be omitted if its length is set to zero.
21717	The corresponding GUI dialog has been redesigned and split into three tabs: "Main parameters", "Position" and the new tab "Thickness reduction".
	TUI Python functions MakePipeTShape* have been enriched with 12 new parameters, all having zero value by default (i.e. the thickness reductions are switched-off by default). During Python dump operation, only non-zero parameters are dumped.
	Summary: EDF 1874: Ergonomic of multi-translation / multi-rotation
	<ul> <li>The ergonomics of multi-translation and multi-rotation dialogs has been enhanced.</li> <li>Some labels have been renamed for better understandability;</li> <li>Default values are now computed with respect to the dimensions of the transformed shape to improve the preview.</li> <li>The parameter "Angular Step" is now available for both 1D and 2D multi-rotation.</li> </ul>
	In geompy python interface the outdated methods
	• MultiRotate1D
	• MultiRotate2D
21718	• MakeMultiRotation1D
	• MakeMultiRotation2D
	have been replaced with
	• MultiRotate1DNbTimes
	• MultiRotate1DByStep
	• MultiRotate2DNbTimes
	MultiRotate2DByStep
	MakeMultiRotation1DNbTimes
	MakeMultiRotation1DByStep  MakeMultiRotation2DVhTdynary
	MakeMultiRotation2DNbTimes  MakeMultiRotation2DNsGton  MakeMultiRotation2DNsGton
	MakeMultiRotation2DByStep
	Summary: EDF 1654 : Materials
21719	<ul> <li>The following improvements have been introduced in the Materials definition interface:</li> <li>Material properties can be defined separately for front and back faces.</li> <li>Materials library dialog is available to the Tools menu.</li> <li>Predefined materials can be chosen from the context menu.</li> </ul>

<u> </u>	
21830	Summary: [CEA 652] TUI createAndDisplayGO  It has become possible to set display mode and color before showing the shape in TUI scripts and thus to directly display a shape in a specific mode or in a specific color. Previously a shape was first displayed in the default mode and color and only then it was possible to change them.
21835	Summary: EDF 2070 GEOM: Problem with detecting Self-intersections  Fixed two problems with "Detect Self-intersections" on a certain shape, imported from an IGES file:  SIGSEGV on model, imported ignoring units; A problem of b-spline curves with duplicated poles.
21836	Summary: EDF 2204 GEOM: Regression in partition operation  The fix for this bug has been made in issue OCC23676.  Fixed a problem with Partition between a cylinder and a planar face, touching it by one edge.
21852	Summary: EDF 1680 GEOM: Publish "Check free boundaries" results in the Object Browser  It has become possible to publish the results of "Check free boundaries" function in the object browser from the corresponding GUI dialog.
21865	Summary: [CEA 671] Adding tangency in Spline creation  Tangency constraints at the ends of Interpolation curve have been implemented.  Two parameters, the First tangent vector and the Last tangent vector, have been added in Curve Construction dialog.  In python this functionality is available via method  MakeInterpolWithTangents(self, thePoints, theFirstVec, theLastVec)
21932	Summary: [CEA 693] MakeCut function provides an incorrect result between two multi layer spheres  The fix for this bug has been made in issue OCC23711.  Fixed a problem with Boolean operations on holed solids with solids, filling these holes.
21967	Summary: [CEA 707] Partition of a cone with a conic trunk surface  The fix for this bug has been made in issues OCC23703, OCC23704.  Fixed a problem with Partition of a truncated cone with a conic face.
22009	Summary: [CEA 730] MakePartition of a solid by an empty compound returns an error  The initial shape, which is not modified by a partition operation, is now returned without producing an error.

22012	Summary: [CEA 737] An object modified by «Translate» or «Rotate» in the python interpreter is not updated in 3D view
	An object modified by «Translate» or «Rotate» in the python interpreter is now correctly updated in the 3D view.
	Summary: [CEA 738] Documentation on TranslateDXDYDZ and Rotate is wrong about returned object
22013	The geompy documentation on TranslateVectorDistance() and Rotate() functions has been corrected.
22051	Summary: [CEA 744] SALOME crashes when calliing "BasicProperties" on a sphere degenerated edge
	Fixed SIGSEGV when building preview on degenerated edge in "Basic Properties" dialog box.
	Summary: [CEA 747] Glue Edges on ellipsoid and a hole box: operation aborted
22061	The fix for this bug has been made in issue OCC23733.
	Parameter adjustment has been implemented in methods finding extreme points on ellipses to keep the parameter inside the parametric range of the curve.
	Summary: [CEA 746] A partition between a box and ellipsoids makes Salome crash
22062	The fix for this bug has been made in issue OCC23732.
	Fixed a problem in Partition operation with ellipsoidal arguments.
	Summary: EDF 2358 GEOM: Add "Create group" in the contextual menu of OCC viewer
22095	"Create Group" item has been added in the context menu of OCC viewer. It is accessible if a shape is selected in the viewer.
	Summary: [CEA 768] Boolean operations on groups: it is not possible to graphically select sub-shapes
22126	The following operations with groups have become possible:  • Creation of a group of a certain type: vertex, edge, face or solid;
	<ul> <li>Limitation to add to the group only the objects of the group type;</li> <li>Create, intersect and cut operations executed only with the chosen group.</li> </ul>
22152	Summary: EDF GEOM [OCCT 6.5.5 beta]: Regression in a user script due to modifications in the Cut operation
	The fix for this bug has been made in issue OCC23823.
	Boolean operation algorithms have been modified to avoid getting redundant vertices in the result of Section.

22164	Summary: EDF 2600: A common operation fails
	The fix for this bug has been made in issue OCC23826.
	Boolean operation algorithms have been modified to provide correct Common between two solids.
22475	Summary: EDF 2607 GEOM: Issue with Remove Extra Edges
22175	Remove Extra Edges operation has been improved to work correctly on periodical surfaces.
22177	Summary: [CEA 799] RemoveExtraEdges produces non valid faces
22177	Remove Extra Edges operation has been improved to work correctly on periodical surfaces.
	Summary: EDF GEOM: Issue with MakeRotation
22181	A regression in rotation operations, which concerns the orientation of the edge used as a rotation axis has been fixed.
22186	Summary: [CEA 803] AreCoordsInside gives a wrong result
	The check for coordinates has been corrected.
22187	Summary: EDF GEOM: Regression with MakePipe
	The fix for this bug has been made in issue OCC23903.
	Improved pipe algorithm to glue common faces.

#### **SMESH** MODULE

20483	Summary: EDF 1117 SMESH,VISU: Mesh with descending connectivity is badly read by SMESH and VISU  A warning message is now shown when a .med file with descending connectivity is read in Mesh module.
21397	Summary: EDF SMESH: a quadrangle face mesh cannot be projected to a cylinder "Projection 2D" meshing algorithm has been improved to project from the rectangular face to the cylindrical, spherical or conical face.
21556	Summary: EDF 2222 SMESH: 3D mesh after projection impossible  Wrong position of nodes on edges generated by Projection 2D meshing algorithm has been fixed.

21840	Summary: [CEA 655] Scalar bar: using a logarithmic scale
	Logarithmic scaling has been introduced in scalar bar for Mesh quality controls. It can be activated by "Logarithmic" checkbox in "Scalar Bar Properties" dialog. This checkbox turns on/off logarithmic scaling of the scalar bar according to the chosen range. If the range contains zero or negative values, the logarithmic scale is disabled.
	The corresponding Boolean parameter isLogarithmic has been added in IDL method SMESH::NumericalFunctor::GetHistogram().
	Summary: EDF 2171 SMESH: Add an information about the groups, to which an element or node belongs
21858	"Element Info" tab of "Mesh Information" dialog box now provides information about groups, to which the node or element belongs. The information on groups can be shown in a short (default) or a detailed mode. The mode can be switched by the "Show details on groups in element information tab" preferences option.
	Summary: EDF 2191 SMESH: Add conversion from QUAD8 to QUAD9 and from HEXA20 to HEXA27
21859	Bi-quadratic quadrilateral (QUAD9) and tri-quadratic hexahedron (HEXA27) element types have been introduced.
	"Entity type" criterion has been added to the set of filters for faces to differentiate between QUAD4, QUAD8 and QUAD9 and for volumes to differentiate between HEXA8, HEXA 20 and HEXA27.
	Summary: EDF 2196 SMESH: Create all the groups in an extrusion operation
21860	Extrusion of a mesh now creates a group of elements not only on the sides of the extrusion (parallel to the direction of extrusion), but also on the face opposite to the base of extrusion.
	Summary: EDF 2133 SMESH : Improvement of 3D extrusion algorithm
21893	The usage of "3D Extrusion" algorithm has been facilitated. The 2D hypothesis for the main mesh is always Quadrangle Mapping and side faces of prisms are automatically meshed with quadrilaterals.
	It is enough to assign the Global 3D Extrusion hypothesis and a 1D hypothesis for the sides of the main shape and to define a custom mesh on the base face.
	Summary: EDF SMESH: Memory is not freed when deleting a mesh
21948	Memory leaks related to SMESH data structure and to the use of CORBA have been eliminated from Mesh module.
21951	Summary: EDF 2355 SMESH: Removed "Set Filter" button in the standalone part of the group dialog
	"Set Filters" button in "Create Group" dialog box has been disabled by default. It can be enabled or disabled by switching on/off "Enable manual edition" checkbox.

1	
22010	Summary: [CEA 731] CreateDimGroup creates some faces not belonging to volume skin
	"Create group of underlying entities" operation has been corrected to avoid adding elements not lying on the elements of input groups.
22082	Summary: EDF 1891 SMESH: Performance issues in SMESH filters
22002	Performance of mesh highlighting has been optimized.
	Summary: EDF SMESH 2545: Crash with "Show Edge Direction" in VTK
22089	The crash after "Show Edge Direction" in VTK viewer has been fixed. Unnecessary commands have been disabled in the context menu on mesh.
	Summary: [CEA 760] Regression in test check_mesh_stability.py
22091	The problem with processing of quadratic elements by "3D Extrusion" meshing algorithm has been fixed.
	Summary: EDF 2558 SMESH: Group creation crashes with the filter "Free faces"
22123	Changed the way the dialog boxes are managed in SMESH module - open dialog windows are not closed when the application window is minimized.
	Summary: [CEA 763] Projection 1D does not work with Netgen 1D2D
22124	The appropriate error message is now shown if the Projection algorithm fails because the source mesh should be computed by an all-dimensional algorithm (such as NETGEN 1D-2D), which, however, would also mesh the sub-shape, to which the Projection algorithm is assigned.
22127	Summary: [CEA 765] When using HEXOTIC, mesh computing is OK whereas it does not provide any mesh
	HEXOTIC plug-in has been corrected to report compute error when necessary.
	Summary: EDF 2579 SMESH: Issue with Viscous Layer
22130	The problem with incorrect 2D Viscous Layers mesh construction if the face has a circular hole has been fixed.
	Summary: DriverGMF : reading quadratic meshes
22134	The problems with import and export from/to Distene products of 2D quadratic meshes, which include both linear and quadratic elements, have been fixed by replacing keywords GmfTrianglesP2, GmfQuadrilateralsP2, etc. with keywords GmfExtraVerticesAt[ElemType] where ElemType is Edges, Triangles, Quadrilaterals, etc.
	Summary: [CEA 787] Regression in test_display.py
22145	LightApp_Application.cxx has been modified to avoid critical error at the attempt to restore visual state.

	Summary: [CEA 789] Projection_1D2D not taken into account by BLSURF									
22150	Projection 1D-2D algorithm has been improved to compute the mesh on the source sub-shape before the algorithm is launched, which prevents generation of another 1D mesh on the source sub-shape.									
	Summary: SMESH produces study dump with syntax errors									
22163	The dump procedure has been improved to correctly process scripts containing published objects that depend on non-published ones.									
	Summary: [CEA 792] Regression on 07_Pentahedron.py, 12_3d_extrusion.py and 13_projection_3d.py scripts from CEA test base									
22166	The regression caused by entering "Convert to bi-quadratic" conversion mode has been fixed.									
22182	Summary: EDF SMESH: Mesh does not compute after a "Clear Mesh Data"									
22102	A regression introduced by adjusting MergeNodes() for further Compute() has been fixed.									
22183	Summary: EDF SMESH: Error with ConvertToQuadratic									
22163	A regression introduced by adding "Convert to bi-quadratic" conversion mode has been fixed.									
00000	Summary: EDF SMESH: Regression in a script meshing prisms and hexaedrons									
22202	The regression entered by the redesign of "3D Extrusion" algorithm has been fixed.									
	Summary: [CEA 814] Regression on test SMESH_AdvancedEditor.py									
22203	The regression entered by fixing instability of seeping operations (Extrusion, Revolution, etc) has been fixed.									
	Summary: EDF SMESH: Regression / SIGSEGV in an ExtrusionSweepObject operation									
22208	The regression entered by fixing instability of seeping operations (Extrusion, Revolution, etc) has been fixed.									

#### **MED** MODULE

21756	Summary: [CEA 602] MEDPartitioner improvements  The following improvements have been introduced in MEDPARTITIONER tool:  • It has been enabled to work in 2D space;  • The option creates-boundary-faces has been added.  • Sequential and parallel versions of the tool have been enabled.
21856	Summary: [CEA 663] Documenting API of MEDCoupling and MEDLoader.  The API of libraries MEDCoupling and MEDLoader has been documented and the existing documentation has been standardized.

	Summary: [CEA 756] Regression: error in libMEDMEM_Swig.MESH function call								
22080	The command os.makedirs() has been added in the script test_display.py to fix the problem with maillage.ExportMED(med_file).								
	Summary: [CEA 758] doc MED GUI								
22151	"User guide of the MED Graphical Interface" now can be accessed from the MED documentation.								
00400	Summary: [CEA 762] MEDLoader documentation								
22168	An error has been fixed in documentation on MEDLoader API.								

#### **PARAVIS** MODULE

22125	Summary: [CEA 764] Regression in reading file castem.med  The problem with the display of families On Cells has been fixed.
22143	Summary: [CEA 781] Icon "Save document" stays disabled even when we modify the study  The problem with update of the state of "save study" event has been corrected.
22144	Summary: [CEA 782] Salome crashes when using "modes" with no Field  The python script modes.py has been corrected to avoid crash of the application.
22153	Summary: EDF 2264 [PARAVIS]: Progress bar missing'  The progress bar indicating the execution of operation has been implemented in Paravis module.
22154	Summary: EDF 2508 PARAVIS: Hourglass with "Rescale to Temporal Range"  The display of an hourglass during the operations which can take a long time has been restored.
22200	Summary: [CEA 813] IW 7.2.0 RC 1: Segmentation fault at SALOME exit if PARAVIS was open  Fixed bug of ParaView with closing library with dlclose(). The patch for ParaView has been created.
22204	Summary: EDF 2541 PARAVIS: Crash when PARAVIS is loaded after a python component Fixed problem of improper PARAVIS module initialization.

#### YACS MODULE

	Summary: [CEA 562] Put the content of a graph in ForEachLoop or OptimizerLoop									
21666	It has become possible to move the whole graph into ForEachLoop or OptimizerLoop node using the new submenu "Put Graph Content in Node" in the "Proc menu" context menu.									

#### **BLSURFPLUGIN** MODULE

22011	Summary: [CEA 736] Mesh ends with "Global 2D algorithm is missing"  A wrong warning on missing algorithm appearing during computation of a mesh with a submesh defined on wires or shells has been eliminated.
22014	Summary: [CEA 733] SetMinSize has no effect on edges size on arcs  "Min Size" and "Max Size" parameters of "BLSURF Parameters" hypothesis are now taken into account by the mesher.
22015	Summary: [CEA 734] "Relative value" disappear at hypothesis edition  "Relative value" flag of "BLSURF Parameters" hypothesis is now properly stored even if the value of the parameter corresponding to the flag is not changed.
22016	Summary: [CEA 740] BLSURF is verbose even with SetVerbosity (0)  The verbosity level now properly limits the number of messages issued by BLSURF mesher.
22017	Summary: [CEA 739] Get an error code returned by cadsurf_set_param  Validity of parameters passed by BLSURFPlugin to BLSURF mesher is now checked by a returned status value.

#### **NETGENPLUGIN** MODULE

21406	Summary: EDF 1975 NETGENPLUGIN: Submesh hypothesis not taken into account
	Fixed regression caused by some of recent changes.
22004	Summary: [CEA 725] Remove "Allow quadrangles" from Netgen3D parameters
	"Allow quadrangles" parameter has been removed from "NETGEN 3D parameters" hypothesis of "Tetrahedron (Netgen)" meshing algorithm.
	Summary: [CEA 726] Error at the end of NETGEN 3D spheres mesh while tetrahedrons have been generated
	The problem that caused a failure of NETGEN_3D algorithm when 2D mesh was generated by BLSURF mesher has been fixed.

#### **DOCUMENTATION**

Summary: EDF 2372 GEOM SMESH: Generate the doc examples from real python scripts

21895

The Python examples for GEOM and SMESH Python interface documentation are now generated from real scripts. The examples are located in a new 'doc/salome/examples' directory. It is possible to execute them using make check command. The scripts also can be accessed from the documentation about the corresponding operations.

#### **INSTALLATION PROCEDURE**

22050

Summary: [CEA 743] With a Salome installed with the Wizard, NSparam returns 2810 even if Salome has not been launched

The problem with outdated installation procedure of .omniORB.cfg has been resolved

## **❖ OCCT 6.5.5** BUG CORRECTIONS

SALOME 7.2.0 is based on a patched version of Open CASCADE Technology version 6.5.5 that has been released in March 2013.

This chapter lists bug corrections and improvements made for SALOME and included in Open CASCADE Technology version 6.5.5. The issues included to the patch are described separately.

Note that only the issues connected with SALOME platform are listed below.

#### **BUG FIXES INCLUDED TO OCCT VERSION 6.5.5**

OCC23530	Summary: Error in Draw command "checkshape": invalid face is not recognized  Referenced by 0021777: [CEA 611] RemoveExtraEdges on rounded cylinder
OCC23548	Summary: Boolean operation between two faces fails  Fix regression detected by test script bugs/L2
OCC23552	Summary: Projection algorithm produces wrong results with default tolerance value  Referenced by 0021547: EDF 2194 GEOM: The partition btw an ellipsoid and a box gives a bad result
OCC23567	Summary: Wrong STEP unit is returned by STEPControl_Reader.FileUnits() function  Referenced by 0021511: EDF 2153 GEOM: Choose to take units into account or not when importing a STEP file.
OCC23576	Summary: Intersection algorithm produces trimmed circle with illegal parametric range.  Referenced by 0021991: [CEA 717] GlueEdges fails because an unexpected point had been created by MakeCut
OCC23603	Summary: Boolean operation between two edges fails  Fix regression detected by test script bugs/N9
OCC23606	Summary: Invalid result of pipe operation  Fix regression detected by test script pipe/C0. The issue provides alternative implementation of solution for SALOME issue 0020207: EDF GEOM 960: MakePipe : Generation of redundant doubled faces.
OCC23643	Summary: Intersection algorithm produces B-Spline curve in case of coaxial cones  Fix regression detected by test script partition_EDF/C9
OCC23644	Summary: Intersection between coaxial cones produces exception  Fix regression detected by test script partition_EDF/C9

OCC23676	Summary: Intersection between edge and a face produces extra vertex  Referenced by 0021836: EDF 2204 GEOM: Regression in partition operation
OCC23699	Summary: Exception raised during intersection between two surfaces  Referenced by 0021835: EDF 2070 GEOM: Problem with detecting Self-intersections
OCC23703	Summary: Projection algorithm produces incomplete 2D-Curve  Referenced by 0021967: [CEA 707] Partition of a cone with a conic trunk surface
OCC23704	Summary: The program hang-up during intersection of two edges  Referenced by 0021967: [CEA 707] Partition of a cone with a conic trunk surface
OCC23705	Summary: Isoline in the AIS viewer is not trimmed  Referenced by 0021191: EDF 1628 SMESH: Detection of close but not sewed edges
OCC23711	Summary: Incorrect result done by fuse operation  Referenced by 0021932: [CEA 693] MakeCut function provides an incorrect result between two multi layer spheres
OCC23716	Summary: Boolean Fuse between two faces fails  Referenced by 0021976: [CEA 712] Regression in the MakeCut method in V6_6_BR version
OCC23732	Summary: Exception raised during intersection between two surfaces  Referenced by 0022062: [CEA 746] A partition between a box and ellipsoids makes Salome crash
OCC23733	Summary: PCurve for edge on face creation failure  Referenced by 0022061 [CEA 747] Glue Edges on ellipsoid and a hole box: operation aborted
OCC23738	Summary: Boolean Fuse between two faces fails  Fix regression detected by test script bugs/XPR_01

#### CONTENTS OF PATCH FOR OCCT VERSION 6.5.5

C	OCC23775	Summary: Compatibility with Tcl/Tk 8.6
	00023773	Provide compatibility with tcl/tk 8.6.0 that is required by SALOME 7.2.0.

OCC23823	Summary: The result of section operation contains redundant vertex.  Referenced by 0022152: EDF GEOM [OCCT 6.5.5 beta]: Regression in a user script due to modifications in the Cut operation
OCC23826	Summary: Boolean Common between two solids fails  Referenced by 0022064: EDF 2600: A common operation fails
OCC23903	Summary: Invalid result of pipe operation on closed path  Referenced by 0022187: EDF GEOM: Regression with MakePipe

## **❖ SUPPORTED LINUX DISTRIBUTIONS AND PRE-REQUISITES**

SALOME 7.2.0 supports Linux Debian Squeeze 6.0 64bits, Mandriva 2010 32bits/64bits, CentOS 5.5 64bits, CentOS 6.3 64bits, Fedora 17 64bits and Fedora 18 64bits. SALOME 7.2.0 has been tested with the prerequisites listed in the table below.

SALOME 7.2.0 comes with the same prerequisites versions on all supported platforms (with some exceptions). The table below lists the versions of the products used by SALOME platform. Other versions of the products can also work but it is not guaranteed.

Product	Version	GUI (IAPP)	KERNEL	GEOM	SMESH	МЕD	YACS	PARAVIS	HOMARD	HEXABLOCK	NETGENPLUGIN	GHS3DPLUGIN	GHS3DPRLPLUGIN	BLSURFPLUGIN	HexoticPLUGIN	HEXABLOCKPLUGIN
gcc*	4.1**	Х	X	X	Х	Х	X	X	X	X	Х	Х	X	X	X	X
automake*	1.9**	Х	Х	Х	X	Х	Х		X	X	Х	Х				X
autoconf*	2.59**	Х	Х	Х	Х	Х	Х		X	X	Х	Х	X	X	X	X
libtool*	1.5.6**	X	Х	Х	Х	Х	Х		X	X	Х	X	Х	X	X	X
GNU make*	3.80**	Х	X	Х	Х	X	Х	X	Х	X	Х	Х	Х	Х	Х	X
cmake	2.8.10.2							X								
Python	2.7.3	Х	Χ	Χ	Х	Χ	Х	Х	Х	X	Х	Х	X	Х	X	X
Qt	4.8.4	Х		Х	Х	Х	Х	Х	Х	Х	Х	Х	Х	Х	Х	X
Sip	4.14.2	Х			Х											
PyQt	4.9.6	Х			Х											
Boost	1.52.0	Х	Х	Х	Х	Х	Х	Х	Х	Х	Х	Х	Х	Х	Х	X
Swig	2.0.8	Х	Х	Х	Х	Х	Х		Х		Х	Х	Х	Х	Х	Х
осст	6.5.5	Χ		Х	Χ	Χ	Х	Х	Х	Х	Χ	Χ	Х	Х	Х	X
Qwt	5.2.1	Х			Х											
QScintilla	2.7						Х									
OmniORB	4.1.6	Х	Х	Х	Х	Х	Х	Х	Х	Х	Х	Х	Х	Х	Х	Х
OmniORBpy	3.6	Х	Х	Х	Х	Х	Х	Х	Х	Х	Х	Х	Х	Х	Х	Х
omniNotify	2.1		Х													
Hdf5	1.8.10	Х	Х	Х	Х	Х		Х	Х		Х	Х	Х	Х	Х	Х
Med	3.0.6				Х	Х		Х	Х		Х		Х			
Vtk	6.0.0	Х		Х	Х	Х		Х		Х	Х	Х	Х	Х	Х	X
numpy	1.6.2		Х													
lapack	3.4.2		Х													
graphviz	2.30.0	Х	Х	Х	Х	Х	Х				Х	Х	Х	Х	Х	
Doxygen	1.8.3.1	Х	Х	Х	Х	Х	Х				Х	Х	Х	Х	Х	Х
NETGEN	4.9.13										X					
docutils	0.10	Х	Х	Х	Х	X	Х		X	X	X	Х	Х	X	X	
metis	4.0	_	_	_		X				<u> </u>			· ·	<u> </u>		
scotch	5.1.11					Х										
libxml2	2.9.0	Х	Х			Х	Х									
Distene MeshGems	1.0.1											Х	Х	Х		
Hexotic	1.0														Х	
sphinx	1.1.3		X	X	Х		Х		X	X						
expat	2.0.1						Х									
libBatch	2.0.0		Х		\ \ \ \ \ \ \ \ \ \ \ \ \ \ \ \ \ \ \											
cgns	3.1.3				Х			\ \ \								
ParaView	3.98.1							X	- V							-
*\ \ \ \ \ \ \ \ \ \ \ \ \ \ \ \ \ \ \	10.6								X							

<sup>\*)</sup> Not included into SALOME Installation procedure

<sup>\*\*)</sup> Minimal required version

ഗ

Product	Version	COMPONENT	CALCULATOR	НЕГГО	РҮНЕЦСО	LIGHT	PYLIGHT	ATOMIC	ATOMGEN	ATOMSOLV	HXX2SALOME	YACSGEN	JOBMANAGER
gcc*	4.1**	X	X	Х	X	X	X	X	X	X	X		X
automake*	1.9**	X	X	X	X	X	X	X	X	X	X		X
autoconf*	2.59**	X	X	X	X	X	X	X	X	X	X		X
libtool*	1.5.6**	X	Х	Х	Х	Х	X	X	X	X	X		X
GNU make*	3.80**	X	Х	Х	Х	Х	Х	X	X	X	X		X
Python	2.7.3	Х	Х	Х	Х	Х	Х	Х	Х	Х		Х	Х
Qt	4.8.4	X	Х	Х	Х	Х		Х	Х	X	X		X
Sip	4.14.2	X			Х				X				
PyQt	4.9.6	X			Х		Х		Х				
Boost	1.52.0		Х	Х						Х			X
Swig	2.0.8	X	Х										
OCCT	6.5.5	X	Х	Х		Х		Х		Х			
Qwt	5.2.1	X											
OmniORB	4.1.6	X	Х	Х	Х				Х	X			X
OmniORBpy	3.6	X	X	X	X				X	X			X
Hdf5	1.8.10	X	X			X		X					
Med	3.0.6	X	X										
Vtk	6.0.0	X				X	X	X		X			
graphviz	2.30.0	X		X	Х			X					
Doxygen	1.8.3.1	Х		Х	Х			Х					
sphinx	1.1.3												Х

Not included into SALOME Installation procedure

The following products are not used in SALOME directly; they are only required to build other pre-requisite products.

Product	Version	Required by	Comment		
tcl	8.6.0	Open CASCADE Technology, VTK	Optional		
tk	8.6.0	Open CASCADE Technology, VTK	Optional		
tcIX	8.4.1	Open CASCADE Technology	Optional		
jinja	2.6	Sphinx			
pygments	1.5	Sphinx			
setuptools	0.6c11	Sphinx			
freetype	2.4.11	Open CASCADE Technology			
ftgl	2.1.3	Open CASCADE Technology			
freeimage	3.15.4	Open CASCADE Technology	Optional		
gl2ps	1.3.8	Open CASCADE Technology	Optional		
Intel TBB	3.0	Open CASCADE Technology	Optional		
xdata	0.9.9		Can be used to create 3 <sup>rd</sup> - party SALOME modules		

**NOTE:** For some platforms SALOME uses prerequisites with patches (to fix different problems, like it is done in RPM) and defines specific configuration/compilation options. If you compile products without the Install Wizard we strongly recommend you to check configuration/compilation options using shell scripts located in config\_files folder of the SALOME Installation Wizard.

<sup>\*\*)</sup> Minimal required version

SALOME 7.2.0 depends on a number of products for run time execution, others are necessary only for compilation or generation of development documentation (like doxygen for example). Below there is a list of mandatory and optional products.

Software Requir	Compilation							
Product	Development		Execution		Remarks			
	Mandatory	Optional	Mandatory	Optional				
gcc	X		X		5 5.5.000			
Automake	X				Except for PARAVIS			
Autoconf	X				Except for PARAVIS			
libtool	X				Except for PARAVIS			
GNU make	X							
cmake	X				For PARAVIS only			
Python	X		X					
Qt	X		X					
sip	X							
PyQt	X		X					
Boost	X		X					
Swig	X							
ОССТ	X		X					
Qwt	X		X					
QScintilla		X		X	For YACS only Required only if used at compilation step			
omniORB	X		X					
omniORBpy	X							
omniNotify	X		X					
Hdf	X		X					
Med	X		X					
Vtk	X		X					
numpy + lapack		X						
graphviz	X		X		In run-time required for YACS only			
Doxygen	Х							
NETGEN	X		X		For NETGENPLUGIN only			
docutils		X						
cppunit		X			Used for unitary testing			
mpi		X		Х	Required only if used at compilation step			
openpbs		Х		X	Required only if used at compilation step			
Lsf		Х		Х	Required only if used at compilation step			
metis		Х		Х	Required only if used at compilation step			
scotch		Х		Х	Required only if used at compilation step			
libxml2	Х		X					
Blsurf*	Х		Х		Mandatory for BLSURFPLUGIN only, optional for HEXOTIC plugin			
TetMesh-GHS3D*	X		X		For GHS3DPLUGIN and GHS3DPRLPLUGIN only			
Hexotic			X		For HexoticPLUGIN mesh only			
sphinx		Х			·			
expat	X		X		For YACS only			
libBatch		X		X	Required only if used at compilation step			
ParaView	X		X		For PARAVIS module only			
Homard			X		For HOMARD module only			
cgns		Х		Х	For SMESH only Required only if used at compilation step			
freetype		X		X	Required only if used when building OCCT			
ftgl		X		X	Required only if used when building OCCT			
freeimage		X		X	Required only if used when building OCCT			
gl2ps		X		X	Required only if used when building OCCT			
Intel TBB		X	+	X	Required only if used when building OCCT			

<sup>\*)</sup> Included to the Distene MeshGems suite v1.0.1 package.

## ❖ How to install and build SALOME

Please follow README file from Installation Wizard for correct installation of SALOME and all prerequisites on Linux.

If you would like to compile SALOME from scratch, please use build.csh or build.sh script delivered with the Installation Wizard. Call "build.sh -h" to see available options of this script.

### SALOME SYSTEM REQUIREMENTS

#### **Minimal Configuration:**

Processor: Pentium IV

512 Mb RAM

Hard Drive Space: 2 Gb

Video card 64 Mb

#### **Optimal Configuration:**

Processor: Dual Core

2 Gb RAM + 2 Gb Swap

Hard Drive Space: 5 Gb

Video card 128 Mb

### **♦ How to get the version and pre-requisites**

SALOME 7.2.0 pre-compiled binaries for Linux Mandriva 2010 32bits and 64bits, Debian 6.0 Squeeze 64bits, CentOS 5.5 64bits, CentOS 6.3 64bits, Fedora 17 64bits and Fedora 18 64bits can be retrieved from the SALOME web site <a href="http://www.salome-platform.org">http://www.salome-platform.org</a>.

The SALOME Installation procedure includes SALOME modules sources, and it is possible to build sources from scratch using build.sch script coming with installation procedure.

SALOME Installation procedure for Linux includes a patch for NETGEN which is placed inside NETGENPLUGIN module sources. This patch is used for all platforms to fix several bugs of NETGEN. During the compilation on NETGEN from sources by the SALOME Installation Wizard, the patch is applied automatically to the standard NETGEN distribution. You can download NETGEN 4.9.13 from its official site using the following link: <a href="http://www.hpfem.jku.at/netgen">http://www.hpfem.jku.at/netgen</a>.

All other pre-requisites can be obtained either from your Linux distribution (please be sure to use a compatible version) or from the distributors of these pre-requisites (for example, <a href="http://qt.nokia.com">http://qt.nokia.com</a> for Qt). Note that for some of pre-requisite products SALOME Installation procedure also includes patches that fix the problems detected by SALOME.

### KNOWN PROBLEMS AND LIMITATIONS

- SALOME platforms supports two independent build systems based in GNU auto-tools and on CMake. However, CMake-based build procedure is an experimental one and might not work on some platforms. Also, not all SALOME modules can be built with CMake yet.
- The following modules are not included into SALOME 7.2.0 release: VISU, FILTER, SUPERV, MULTIPR, PYCALCULATOR, RANDOMIZER, SIERPINSKY. These modules are considered obsolete and not supported anymore.
- Application crash might occur on the data publication in the study if both data server and CPP container are running in the standalone mode.
- On some platforms the default font settings used in SALOME might cause bad application look-nfeel. This problem can be solved by changing the font settings with qtconfig utility included into the distribution of Qt 4.
- The following limitations refer to BLSURF plug-in:
  - Mesh contains inverted elements, if it is based on a shape, consisting of more than one face (box, cone, torus...) and if the option "Allow Quadrangles (Test)" has been checked before computation.
  - o SIGFPE exception is raised after trying to compute a mesh based on a box with "Patch independent" option checked.
  - o It has been found out that BLSURF algorithm can't be used as a local algorithm (on submeshes) and as a provider of low-level mesh for some 3D algorithms because BLSURF mesher (and, consequently, the plug-in) does not provide information on node parameters on edges (U) and faces (U, V). For example, the following combinations are impossible:
    - global MEFISTO or Quadrangle(mapping) + local BLSURF;
    - BLSUFR + Projection 2D from faces meshed by BLSURF;
    - local BLSURF + Extrusion 3D.
- Sometimes regression test bases give unstable results; in this case the testing should be restarted.
- A native VTK can be used only after manual recompilation with the GL2PS component.
- NETGEN 1D-2D and 1D-2D-3D algorithm do not require definition of 2D and 1D algorithms and hypotheses for both mesh and sub-mesh. 2D and 1D algorithms and hypotheses defined with NETGEN 1D-2D or 1D-2D-3D algorithm will be ignored during calculation.
- SALOME in general supports reading of documents from earlier versions but the documents created in the new version may not open in earlier ones.
- If SALOME modules are not installed in a single folder, SALOME may not work in the CSH shell since the environment variables are too long by default. In this case, it is suggested to use SH or to install all modules in the same folder.
- During the compilation of OCT 6.x by Makefiles on a station with NVIDIA video card you can experience problems because the installation procedure of NVIDIA video driver removes library libGL.so included in package libMesaGL from directory /usr/X11R6/lib and places this library libGL.so in directory /usr/lib. However, libtool expects to find the library in directory /usr/X11R6/lib, which causes compilation failure (See /usr/X11R6/lib/libGLU.la). We suggest making symbolic links in that case using the following commands:

```
ln -s /usr/lib/libGL.so /usr/X11R6/lib/libGL.so
ln -s /usr/lib/libGL.la /usr/X11R6/lib/libGL.la
```

- Stream lines presentation cannot be built on some MED fields due to limitations in VTK.
- MEFISTO algorithm sometimes produces different results on different platforms.

- In some cases the number of triangles generated by MEFISTO may be different at each attempt of building the mesh.
- When generating a 2D mesh with "Maximum Area" hypothesis used, MEFISTO algorithm can produce cells with maximum area larger than specified by the hypothesis.
- For the current moment, because of the ParaView application architecture limitations, PARAVIS module has the following known limitations:
  - PARAVIS is a "singleton" module: that means that it can be used within one study only. As soon as the user activates the PARAVIS in a study, this module becomes unavailable in other studies.
  - PARAVIS module works unstably using a remote connection; when SALOME is running on a remote computer, activation of PARAVIS module can sometimes lead to the application hang-up.
  - PARAVIS module compilation can fail on 64-bit platforms when building ParaMEDCobra plugin (due to crash of kwProcessXML tool during generation of the plugin documentation).
     In such case it is necessary to unset VTK\_AUTOLOAD\_PATH environment variable and restart the compilation, for example:

[bash%] unset VTK\_AUTOLOAD\_PATH

• There can be problems when installing SALOME with Installation Wizard in "build from sources" mode caused by numerous bugs in ParaView 3.98 build procedure: on some platforms the compilation of ParaView can take more than 24 hours. Moreover, compilation of ParaView on some platforms can even fail.